Mt. Laurel, NJ 08054 USA
www.ecr4kids.com

Bentwood Play Tables

Model# ELR-14301, ELR-14302, ELR-14303

⚠ WARNING:

Adult Assembly Required.

Two adults recommended.

- Contains small parts, sharp points and edges.
- Do not stand, sit, kneel, climb, lean or pull on unit for support.
- Never leave children unattended.
- Do not place unit near high heat or moisture.
- Adult supervision recommended.

TOOLS INCLUDED

⬢ Hex Tool (1)

Parts List

BEFORE ASSEMBLING, MAKE SURE YOU HAVE ALL THE PARTS

A Table Top (1)

ELR-14301

ELR-14302

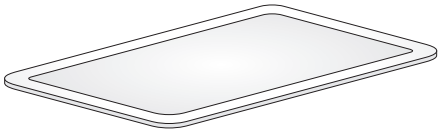

ELR-14303

Batch ID Sticker located on underside

B Legs (4)

C Hex Screws (12)

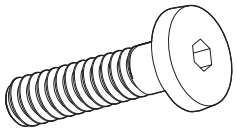

Use the Hex Tool

1 Install the Legs onto the Table Top

Install the four **Table Legs (B)** onto the underside ot the **Table Top (A)** with three **Hex Screws (C)** per leg, using the Hex Tool.

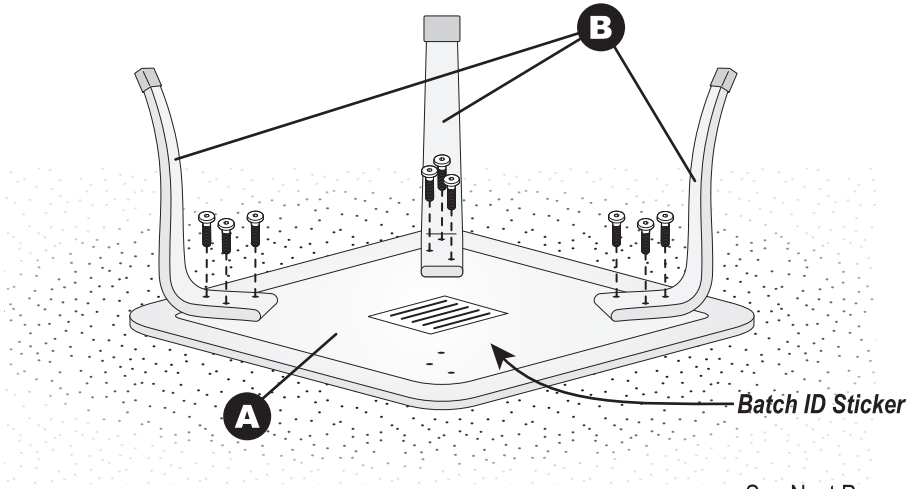

See Next Page

We appreciate your purchase of the Bentwood Play Tables. ECR4KIDS® has made every effort to supply a quality product that with proper use and care, will provide many years of trouble-free use.

If you experience any difficulties with this product, please email us at **ecrcs@ecr4kids.com** or call toll-free at (855) ECR-4KIDS (Monday - Friday, 7:00am - 4:00pm Pacific Standard Time)

Please do not return to place of purchase as ECR4KIDS® will replace defective part(s) and/or product.

QUALITY
SATISFACTION
GUARANTEED

ECR4KIDS® guarantees the quality of all our products. You can trust the quality and safety of our furniture and materials, along with the peace of mind that our products are made to last. If for any reason you are not satisfied with the quality or workmanship of our products, we will replace the item or refund the sale.

Care and Cleaning

Clean wood with a damp cloth or sponge using warm water and mild soap. Wipe dry.

Do not place near heat, moisture or vaporizer which may cause wood to warp and peel.

Check for loose or worn parts periodically and tighten or replace as necessary.

Record the manufacture date here. Information is located on the Batch ID sticker and on the shipping carton. Save this sheet in an accessible place.

Model Number: ELR-14301, ELR-14302, ELR-14303 (circle one)

Factory Code: ___D___

Manufacture Date: _____

Batch ID Number: _____
(Located on Part A)

©2011 ECR4KIDS Version: ELR-14301,14302,14303.2011.11.23